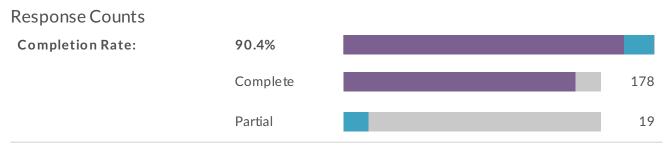
Report for Comprehensive Plan Update - Block 3 Survey



Totals: 197

1. The City recently began implementing a 9-year program (Safe Access for Everyone, or SAFE) that aims to improve pedestrian and bicycle connections throughout the City and remove barriers for all residents, including those with disabilities. As the City considers additional improvements to its pedestrian and bicycle facilities, where should it focus improvements? Please prioritize the following options with 1 being the most important and 4 being the least important:

| ltem | Overall Rank | Rank Distribution | Score | No. of Rankings |
|--|-----------------|----------------------------------|-------|--------------------|
| Continue providing safe access to schools | 1 | | 556 | 182 |
| Connections to frequent transit service | 2 | | 466 | 181 |
| Connections to established commercial areas such as Downtown Milwaukie and the Milwaukie Marketplace | 3 | | 426 | 182 |
| Connections to neighborhood commercial hubs and neighborhood mixed use areas | 4 | | 383 | 190 |
| | | Low High est est Rank Rank | | |

2. The City uses franchise agreements with private providers for the collection of garbage, recycling, and yard/food waste. What types of items might be included in franchise agreements to help reflect community priorities? Please prioritize the following options with 1 being the most important and 5 being the least important:

| ltem | Overall Rank | Rank Distribution | Score | No. of Rankings |
|--|-----------------|----------------------------------|-------|--------------------|
| Establish programs to reduce waste through reuse/salvage of large items | 1 | | 608 | 182 |
| Educational programs on recycling, composting, and other efforts to reduce waste generation | 2 | | 564 | 181 |
| Call for a transition to electric or other low-emission vehicles | 3 | | 527 | 182 |
| Prioritize hiring and support for minority and women owned businesses and other equitable hiring practices | 4 | mili | 512 | 183 |
| Expand composting opportunities | 5 | | 506 | 175 |
| | | Low High est est Rank Rank | | |

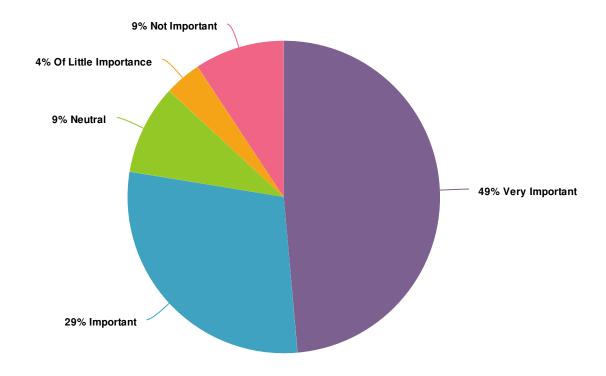
3. The existing Comprehensive Plan calls for the City to "use best efforts to decommission or downsize the Kellogg Wastewater Treatment Plant" and "transition... to some other sewage treatment facility." The City is considering revising this policy language to instead call for the continued use and improvement of the current plant. How would you prioritize the following improvements? Please prioritize the following options with 1 being the most important and 4 being the least important:

| ltem | Overall Rank | Rank Distribution | Score | No. of Rankings |
|---|-----------------|---------------------------|-------|--------------------|
| Expansion of "good neighbor" programs (odor control, landscaping, etc.) | 1 | | 531 | 178 |
| Plant footprint reduction | 2 | | 430 | 175 |
| Examine feasibility of covering/capping the plant for recreational purposes | 3 | | 414 | 183 |
| Capacity expansion | 4 | | 391 | 169 |
| | | Lowest Highes Rank t Rank | | |

4. What other topics/ideas related to public facilities do you think are important to include in the Comprehensive Plan?



5. Over the past two decades, the City has advocated for the removal of the Kellogg Dam in an effort to restore riparian habitat and reestablish fish passage in the Kellogg Lake area and along Kellogg Creek and other tributaries of the Willamette River. The Comprehensive Plan proposes to include a policy calling for the removal of Kellogg Dam. How would you rate this as a priority for the City of Milwaukie?



| Value | Percent | Responses |
|----------------------|---------|-----------|
| Very Important | 48.6% | 89 |
| Important | 29.0% | 53 |
| Neutral | 9.3% | 17 |
| Of Little Importance | 3.8% | 7 |
| Not Important | 9.3% | 17 |

6. The City is proposing to include a new Comprehensive Plan policy that "supports achievement of the City's goal of creating a 40% tree canopy by 2040," a goal which was adopted by the City Council through the Climate Action Plan and Urban Forest Management Plan. Which of the following strategies would you support to help the City achieve the 40% tree canopy target? Please prioritize the following options with 1 being the most important and 5 being the least important:

| ltem | Overall Rank | Rank Distribution | Score | No. of Rankings |
|---|-----------------|----------------------------------|-------|--------------------|
| Focus plantings on city and other public properties | 1 | | 552 | 168 |
| Encourage a diversity of native and climate change- suited species to increase forest resiliency | 2 | 1111 | 528 | 171 |
| Provide additional financial or regulatory incentives for tree protection | 3 | | 508 | 170 |
| Provide flexibility in the division of land, siting and design and buildings, and permitted housing types on private property in exchange for increased tree protection | 4 | | 483 | 169 |
| Consider amendments to the Milwaukie Municipal Code that address preservation, protection, replacement and maintenance of trees on private property. | 5 | | 479 | 171 |
| | | Low High est est Rank Rank | | |

7. The City has limited authority to regulate air and water quality (regulations are established, monitored and enforced at the state and federal level). How might the City better respond to residents' concerns about environmental quality? Please prioritize the following options with 1 being the most important and 3 being the least important:

| ltem | Overall Rank | Rank Distribution | Score | No. of Rankings |
|---|-----------------|----------------------|-------|--------------------|
| Coordinate with local organizations to expand monitoring of air and water quality | 1 | | 351 | 168 |
| Adopt stricter nuisance codes | 2 | | 333 | 175 |
| Help facilitate/develop/broker good neighbor agreements between residents and nearby businesses | 3 | | 332 | 165 |
| | | Lowe High st est | | |

Rank

Rank

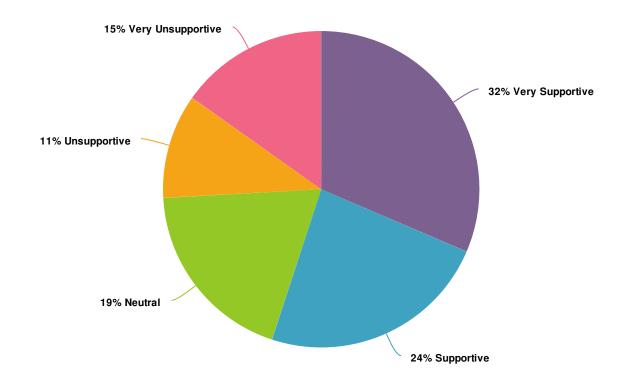
8. What other topics/ideas related to natural resources and environmental quality do you think are important to include in the Comprehensive Plan?



9. Do you support the following strategies aimed at designing future development and redevelopment in a more sustainable, livable manner? Please prioritize the following options with 1 being the most important and 5 being the least important:

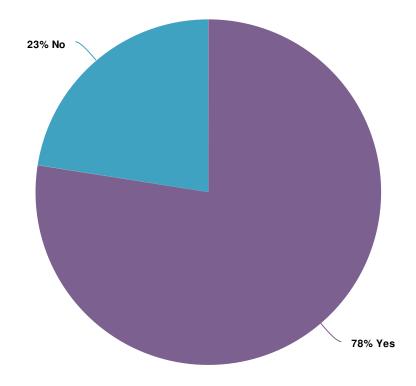
| ltem | Overall Rank | Rank Distribution | Score | No. of Rankings |
|---|-----------------|----------------------------------|-------|--------------------|
| Improve bicycle/pedestrian connections to transit, with a focus on how to make the last leg of trips (known as "last-mile connections") more efficient. | 1 | | 652 | 168 |
| Encourage conversion of underutilized surface parking lots to parks or new development, especially with wider adoption of rideshare and autonomous vehicles | 2 | | 504 | 162 |
| Increase requirements for plazas and other public amenities | 3 | | 486 | 161 |
| Expand queuing/loading areas for rideshare and microtransit (shuttles and minibuses) | 4 | | 398 | 158 |
| Reduce parking requirements | 5 | | 389 | 161 |
| | | Low High est est Rank Rank | | |

10. A form-based development code relies more on regulating the physical form (height, setbacks, shape, square footage) of a structure and less on evaluating and separating specific land uses. For example, a triplex with three 800 sf units, a duplex with two 1,200 sf units, and a 2,400 sf single family home could all be permitted if they had the same general form and appearance. How supportive would you be of a form-based code?



| Value | Percent | Responses |
|-------------------|---------|-----------|
| Very Supportive | 31.5% | 56 |
| Supportive | 23.6% | 42 |
| Neutral | 19.1% | 34 |
| Unsupportive | 10.7% | 19 |
| Very Unsupportive | 15.2% | 27 |

11. The City has existing commercial areas (most notably the Milwaukie Marketplace) where housing is not currently permitted. Should housing be allowed in these areas?

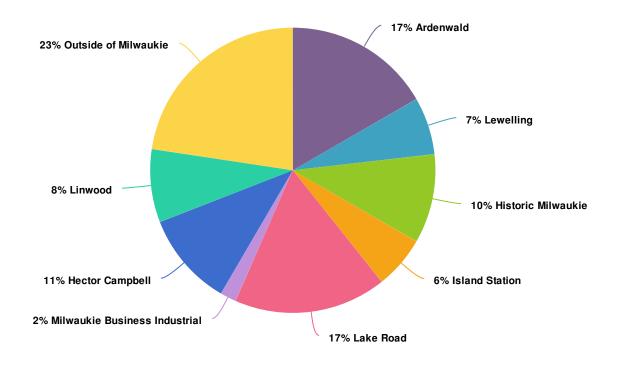


| Value | Percent | Responses |
|-------|---------|-----------|
| Yes | 77.5% | 138 |
| No | 22.5% | 40 |

12. What other topics/ideas related to urban design do you think are important to include in the Comprehensive Plan?

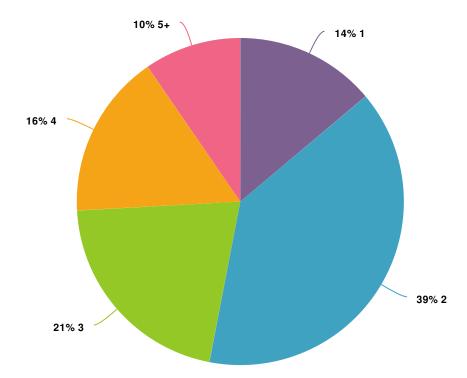


13. What neighborhood do you live or work in?



| Value | Percent | Responses |
|-------------------------------|---------|-----------|
| Ardenwald | 16.7% | 28 |
| Lewelling | 6.5% | 11 |
| Historic Milwaukie | 10.1% | 17 |
| Island Station | 6.0% | 10 |
| Lake Road | 17.3% | 29 |
| Milwaukie Business Industrial | 1.8% | 3 |
| Hector Campbell | 10.7% | 18 |
| Linwood | 8.3% | 14 |
| Outside of Milwaukie | 22.6% | 38 |

14. Including yourself, how many people live in your household?

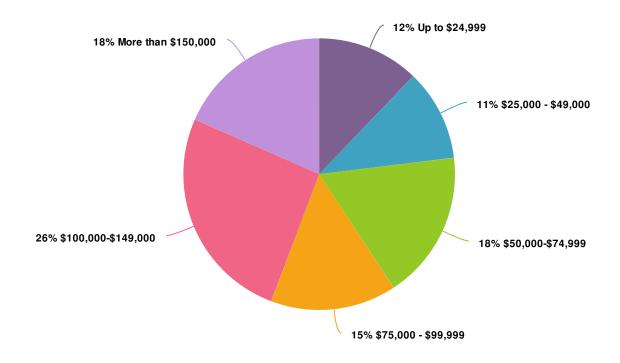


| Value | Percent | Responses |
|-------|---------|-----------|
| 1 | 13.9% | 23 |
| 2 | 39.2% | 65 |
| 3 | 21.1% | 35 |
| 4 | 16.3% | 27 |
| 5+ | 9.6% | 16 |

15. In what year were you born?



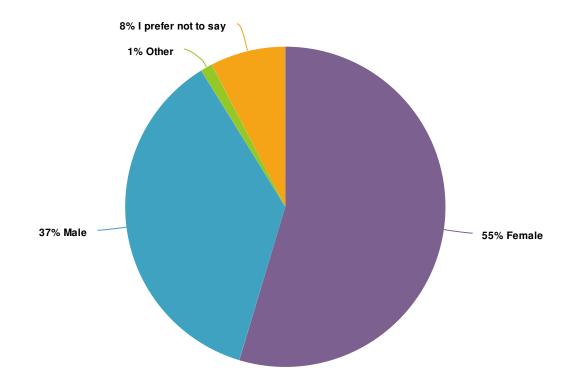
16. What is your annual household income?



| Value | Percent | Responses |
|---------------------|---------|-----------|
| Up to \$24,999 | 12.2% | 18 |
| \$25,000 - \$49,000 | 10.9% | 16 |
| \$50,000-\$74,999 | 17.7% | 26 |
| \$75,000 - \$99,999 | 15.0% | 22 |
| \$100,000-\$149,000 | 25.9% | 38 |
| More than \$150,000 | 18.4% | 27 |

Totals: 147

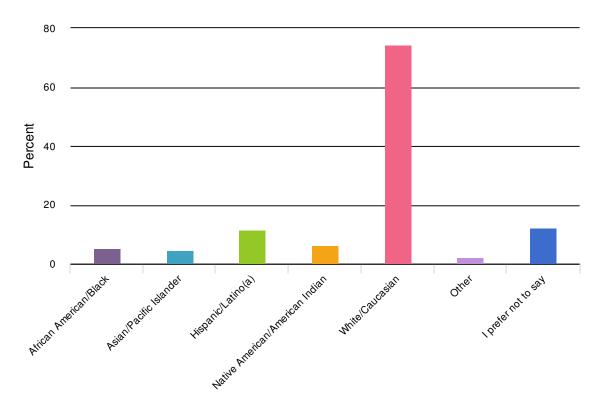
17. With which gender do you identify?



| Value | Percent | Responses |
|---------------------|---------|-----------|
| Female | 54.7% | 94 |
| Male | 36.6% | 63 |
| Other | 1.2% | 2 |
| I prefer not to say | 7.6% | 13 |

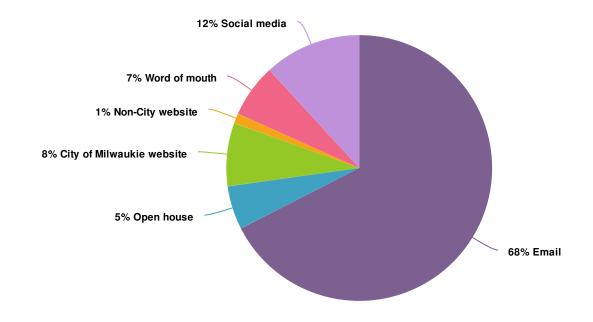
Totals: 172

18. How do you identify yourself culturally? [Select all that apply]



| Value | Percent | Responses |
|---------------------------------|---------|-----------|
| African American/Black | 5.2% | 9 |
| Asian/Pacific Islander | 4.7% | 8 |
| Hispanic/Latino(a) | 11.6% | 20 |
| Native American/American Indian | 6.4% | 11 |
| White/Caucasian | 74.4% | 128 |
| Other | 2.3% | 4 |
| I prefer not to say | 12.2% | 21 |

19. How did you hear about this online survey?



| Value | Percent | Responses |
|---------------------------|---------|-----------|
| Email | 67.5% | 114 |
| Open house | 5.3% | 9 |
| City of Milwaukie website | 7.7% | 13 |
| Non-City website | 1.2% | 2 |
| Word of mouth | 6.5% | 11 |
| Social media | 11.8% | 20 |

Totals: 169

captblood 123 carthel.comcdortolano battlegroundps.org beckerc.ashley admaude ainesmccarthy cook.michaelhotmail.com argylete betsypea gmail.combanyasr antonio yahoo.com buck_35_ aol.com comcast.net brittmcconnarts817 angelinaplatas bradleybondy.combradleybondy claconnect.comchristinescarecrow

21. Phone

22 23 0843 8 91617 15 5 13 3 21 21 210 612 19 18